Cold Exponential Disks from Interstellar Fountains

Curtis Struck¹ and Bruce G. Elmegreen²

Department of Physics and Astronomy, Iowa State University, Ames, IA 50011 USA; curt@iastate.edu
IBM Research Division, T.J. Watson Research Center, 1101 Kitchawan Road, Yorktown Heights, NY 10598, USA; bge@us.ibm.com
Received 2018 July 2; revised 2018 October 22; accepted 2018 October 27; published 2018 November 19

Abstract

We present the results of a simple numerical model with phenomenological cloud growth and explosive disruption processes, and with fountain-launched ballistic motions of disrupted cloud fragments out of the disk. These processes generate an effective scattering of gas elements over much larger distances than noncircular impulses in the plane, which are quickly damped. The result is the evolution of the global cloud density profile to an exponential form on a roughly Gyr timescale. This is consistent with our previous results on the effects of star scattering off massive clumps in young disks, and gas holes in dwarf galaxies. However, in those cases the scattering processes generated thick, warm/hot stellar disks. Here we find that the exponential gas disks remain cold. Star formation in this gas would produce a thin exponential stellar disk.

Key words: galaxies: evolution – galaxies: formation – galaxies: structure

1. Introduction

The origin of the exponential radial profile in galaxy disks is not well understood. Profiles close to exponential can result from galaxy formation, with (Aumer & White 2013; Martig et al. 2014; Herpich et al. 2015; Rathaus & Sternberg 2016) or without (Mestel 1963; Freeman 1970) specific angular momentum conservation, and two gassy disks can adjust after a merger to be an exponential (Borlaff et al. 2014; Athanassoula et al. 2016). However, young galaxies are observed to be highly irregular (Elmegreen & Elmegreen 2005; Conselice 2006), and subsequent mass accretion can be irregular too (e.g., Ceverino et al. 2016b). This makes the extreme regularity and smoothness of radial profiles in today's old stellar disks somewhat puzzling. Such regularity seems to require constant re-adjustments to smooth out environmental perturbations and remake the exponential shape.

We have proposed that stellar scattering from clouds (Bournaud et al. 2007; Elmegreen & Struck 2013, hereafter Paper I) and interstellar holes (Struck & Elmegreen 2017, hereafter Paper II) in galaxy disks can maintain and even make an exponential from some very different initial structure. Purely random scattering with a slight inward radial bias can make an exponential as stars migrate around the disk (Elmegreen & Struck 2016). Such a bias might arise from angular momentum perturbations of initially circular orbits with energy-conserving collisions such as those between stars and massive clouds. Cloud-like scattering is favored over spiral-arm scattering in dwarf irregular galaxies that have exponential profiles without spirals or bars (Herrmann et al. 2013). Cloud scattering might also be preferred over viscous evolution (Lin & Pringle 1987) because dwarfs have little shear.

Stellar scattering from midplane clouds and holes tends to be self-limiting (Papers I, II). The stars scatter both parallel and perpendicular to the disk, and those with high scale heights do not interact with clouds as much (Lacey 1984). The velocity dispersion can get large, however, and this can be a problem for the scattering model if a major radial readjustment is necessary before the exponential forms.

Here we show that exponentials also form in dissipative gas that explodes out of the disk and falls back down to mix with other disk gas. Examples of observed exponential gas profiles are in e.g., Wong & Blitz (2002), Leroy et al. (2009), and

Gallagher et al. (2018); for high-redshift profiles, see Fujimoto et al. (2018). For recent models of widespread disk outflows, see e.g., Ceverino et al. (2016a) and Martizzi et al. (2016). This dissipative process does not lead to large velocity dispersions even when the disk is rearranged completely. A process like this that forms exponentials in gas might be preferred to purely stellar scattering because the gas is more fundamental than stars in building a disk. Even in the present universe this process can be efficient, as a significant amount of gas is lofted out of disks with strong star formation; this could be roughly 10%-20% of the total H_I mass in some cases (see Vargas et al. 2017 on NGC 4559 and references therein to other Hydrogen Accretion in LOcal GAlaxieS (HALOGAS) studies). Star formation in this reconfigured gas would then produce the stellar exponential, although with a slightly different scale length in proportion to the power of the nonlinear Kennicutt-Schmidt relation.

In what follows, Section 2 describes the basic model, Section 3 presents the results, and Section 4 gives the conclusions.

2. Models

The effects of gas mixing on radial profiles is isolated by using an idealized model of a disk of clouds with a fixed potential for rotational motions and no other torques that might also rearrange the disk. The clouds are test particles initially in circular orbits, and the rotational potential is a power law in radius (see Paper I). The acceleration is given by

$$g(r) = \frac{-GM_H}{H^2} \left(\frac{r+0.2}{H}\right)^{-\gamma},\tag{1}$$

where r is the central radius in three dimensions, and the 0.2 term is an arbitrary softening constant. In this potential the disk has a circular velocity that increases gradually as $R^{\frac{1-\gamma}{2}}$, where R is the projected radius within the disk. The gravitational mass within a radius r is $M(r) = M_H (r/H)^{2-\gamma}$.

In the direction perpendicular to the disk, there is a vertical component of the total gravity implicit in Equation (1), plus a vertical gravity from the disk mass itself. To consider the second component, we use an effective gravity in the vertical

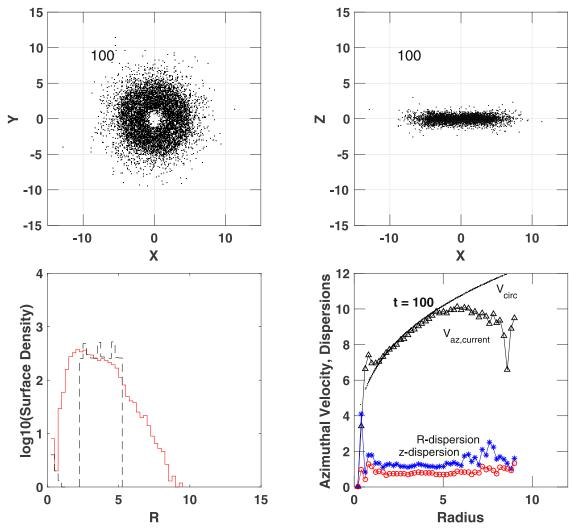


Figure 1. The top two panels show the cloud particle distribution in two projections at the end of a run in a model with a fixed rising rotation curve halo potential. Particle positions are shown after the feedback/exploding and ballistic travel phases. All panels are in dimensionless units; see the text for representative scalings. The lower-left panel shows the binned density profiles at the beginning of the run (black histogram), and at the end (t = 100 units, red histogram). The lower-right panel shows velocity profiles, including the circular velocity (black curve), the current azimuthal velocity profile (triangles), the radial velocity dispersion (blue stars), and the vertical velocity dispersion (red circles).

direction to help hold the disk in place:

$$g_z(r) = \frac{-0.3GM_H}{H^2} \left(\frac{z}{H}\right). \tag{2}$$

This acceleration is linear in z, and with a moderate magnitude, allows the formation of a thick disk if the vertical dispersion is high.

We use dimensionless units, i.e., H=1, $T=H/V_H$, $V_H^2=GM_H/H$, with $GM_H=1.0$. We will use two representative scalings for a normal and dwarf type disk, respectively. For the normal disk these are H=1 kpc, $V_H=50$ km s⁻¹, T=20 Myr, and $M_H=2.9\times 10^7\,M_\odot$. Then, the rotation periods at R=2 and 10 kpc for a flat rotation curve of magnitude 6 velocity units are 56 and 303 Myr, respectively. For the dwarf disk these are H=0.5 kpc, $V_H=25$ km s⁻¹, T=20 Myr, and $M_H=7.2\times 10^7\,M_\odot$.

The particles are initialized with a mass of one unit, but build up in the merging phase (see below). These mass units are arbitrary because there are no gravitational interactions between the clouds. In each computational cycle, particles with masses of three units or more have a finite probability of being broken up by feedback

effects, thereby "exploding." This probability is set to 0.1 for particles of mass 3.0 units, and it increases by 0.05 for each increase of particle mass by one unit, up to 1 for masses greater than or equal to 21 units. Other values of these parameters have been tested, and found to not change the results qualitatively.

The computational cycle has three parts: (1) an explosion phase representing star formation feedback in the interstellar medium; (2) a phase of particle ballistic motion in the fixed galaxy potential, and (3) a phase of the merging of adjacent particles to make bigger clouds. In each stage all particles are affected simultaneously. In the explosion phase, all selected particles of mass N units are divided into N particles, and each is given additional random velocity impulses in the x, y, and z directions. The average magnitude of these velocity increments ranges from 0.3 to 4.0 code units, where peak circular velocities are typically 6–10 code units.

In the second phase, we adopt a picture like that of Marasco et al. (2012), who assumed that clouds were launched from superbubbles onto nearly ballistic orbits, despite their interaction with coronal gas. We also neglect this interaction. The assumption of nearly ballistic orbits allows gas clouds to scatter across

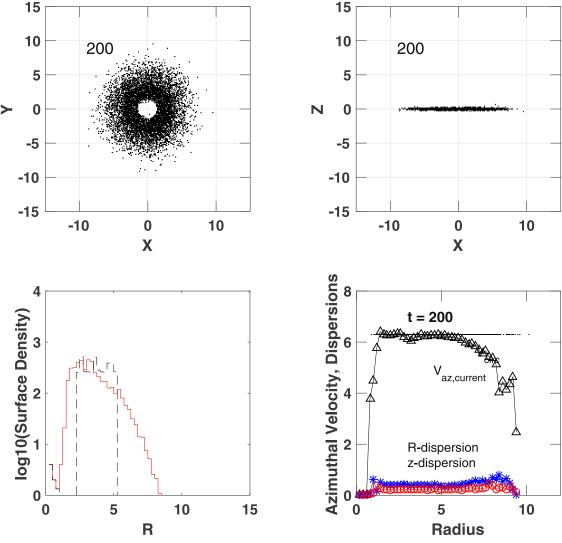


Figure 2. Same as for Figure 1, but for a flat rotation curve potential, and with weaker feedback (see the text). These models are initialized with a central hole as another means to monitor scattering effects. The disk also remains thinner, and the ratio of azimuthal velocity to velocity dispersions is higher than in the model of Figure 1.

significant parts of the disk over time. The duration of the ballistic phase is generally taken equal to 2.0 time units. The exact value is not important as long as there is enough time for significant (noncircular) motions of the component particles.

In the merging phase, a grid is imposed on the disk and all particles in each grid cell are merged as expected from cloud collisions and local gravitational instabilities. This merging phase is where the dissipation occurs, and it tends to maintain circular motions in the gas. The velocity components of the merged particle are computed as mass weighted averages of the components of the constituent particles. In most runs, the cell sizes are 0.1 units in radius and 4° in azimuth. Particles farther than 2.0 units from the midplane of the disk are not merged, but continue on ballistic trajectories. As the disks remain relatively thin, this constraint has little effect other than contributing to the disk thickness. With these cell sizes, the particles can sometimes merge into relatively massive clouds containing several tens of mass units, especially if the randomness of the explosions allows them to survive for several explosion phases. Eventually, each cloud is broken up in some explosion phase, depending on the probabilities, and after redistribution of their constituent particles through ballistic trajectories in the halo, other clouds take their place.

Angular momentum and energy are explicitly conserved in the ballistic phase; i.e., particles that scatter outward and fall back at larger radii will have lower azimuthal speeds than those they meet in the disk.

3. Results and Discussion

The algorithm of the previous section was run with a wide range of parameters to determine the evolution of surface density profiles in different regimes (see below). An example is shown in Figure 1, where the disk begins with a flat radial profile and evolves to an exponential. The halo potential corresponds to a slowly rising rotation curve typical of a low-mass galaxy, $v_{\rm cir} \sim r^{0.3}$ (Persic et al. 1996). The upper panels show the particle distribution at the end of the run (100 time units), and after the feedback/exploding and ballistic travel phases. After the merging phase, all particles would be located at the centers of adopted grid elements. The particle distribution is smooth and the disk appears moderately thick. A large majority of the particles lie in a quite thin disk. A negligible fraction (8/14040 = 0.057%) of the material has been pushed to more than 2 spatial units out of the disk, where

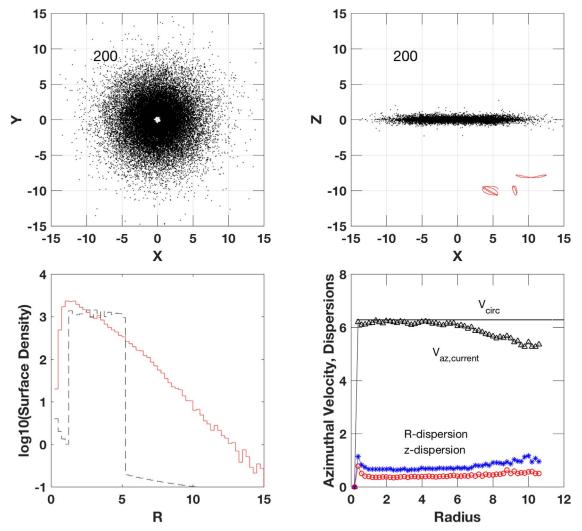


Figure 3. The same as in Figure 2, with a flat rotation curve potential, but here with stronger feedback. Also, the cell size of the merger grid is reduced by a factor of two in both radial and azimuthal directions and the particle number increased by about the same factor. The upper-right panel shows three sample r-z trajectories from the final ballistic phase of the run. These have been displaced by 8 or 10 units in z, and enlarged by a factor of 4 in both r and z coordinates for visibility.

it temporarily does not participate in the merging and exploding phases.

The panel in the lower left shows the surface density profile at the initial and final times. The latter is close to an exponential form.

The lower-right panel shows the initial rotation curve as a solid line, the final azimuthal rotation speed as open triangles, and the radial and vertical (z) velocity dispersions as asterisks and circles. The azimuthal velocity lags behind the initial circular rotation curve because of the random motions. The ratio of the velocity dispersion to the azimuthal velocity is substantially lower with this cloud scattering than it is in models with stellar scattering off interstellar clumps and holes (Papers I, II). The dissipation in the merging phase is responsible. The final time shown corresponds to about 2.0 Gyr in this dwarf scaling, and the exponential starts to appear in about half of that time.

In the model of Figure 1, the average magnitude of the velocity impulse given to each fragment in each coordinate direction is 1.5 units, or a total average magnitude of $1.5 \times 3^{0.5}$ units. This value equals $57 \, \mathrm{km \, s^{-1}}$ in the dwarf scaling given above and is reasonable or even conservative for shell and supershell ejections off of the plane. For example, Relaño et al. (2007) found expansion velocities of 50– $100 \, \mathrm{km \, s^{-1}}$ in the H α shells around OB associations in local galaxies.

Figure 2 shows a case with a flat rotation curve and a small average relative feedback velocity of 0.45 units, corresponding to an explosion velocity of 39 km s⁻¹ in the disk scaling above. The figure shows that this small feedback yields a very thin disk, and an average dispersion to azimuthal velocity ratio of less than a tenth. The surface density profile in this case is a Type II form by the final time, which corresponds to about 4.0 Gyr in the disk scaling. Slow explosion velocities take longer to form the exponential.

The half-mass height in Figure 1, the thicker case, is 0.13 units. Taking the radius to be about 10 units we get a ratio of height to radius equal to 0.013. This is smaller than in NGC 891, a vigorously star-forming, edge-on disk galaxy. According to Bocchio et al. (2016), the dust scale height of N891 is $1.44 \pm 0.12\,\mathrm{kpc}$, and the galaxy radius in the NASA/IPAC Extragalactic Database (NED) is 6.75 arcmin, which is 17.8 kpc with the scaling of 2.64 kpc per arcmin. Thus, the ratio of the dust scale height to radius in NGC 891 is 0.081, a factor of 6 larger than in the figure. In the case shown in Figure 2, the half-mass height to radius ratio is 0.0022, much smaller than in Figure 1, as we might expect in this very mild case.

Figure 3 is for a case with a flat rotation curve and a larger average relative feedback velocity of 0.75 units, corresponding to

an explosion velocity of 65 km s⁻¹ in the disk scaling above. In addition, this model also had the merger grid cell sizes decreased by a factor of two in both radial and azimuthal directions. The particle number was also increased by more than a factor of four (to 58,560), so that the clouds are more like giant clouds in present-day disks than very massive clouds in young disks. However, this change had little effect on the profile evolution when compared to a comparable model with the original grid and particle number. The radial profile evolves more rapidly in this case, and generates larger velocity dispersions and a somewhat thicker disk than in Figure 2. The exponential form starts to appear at a time of a little over 1.0 Gyr. By the late time shown in the figure the profile has nearly a single exponential form. Despite the larger explosion velocity input (using the disk scaling), this flat rotation curve model retains a thin disk. Indeed, compared to recent cosmological galaxy formation models, the feedback seems quite modest (e.g., Christensen et al. 2016, Hopkins et al. 2018). In our models increased feedback magnitude leads to thicker disks, but this is not necessarily the case in self-consistent cooling

We have also done another run like that in Figure 3, but with the initial particle mass further reduced by a factor of 5, the cell size reduced by 10% and the feedback magnitude increased by 20%. The results are essentially the same as Figure 3. These results emphasize a couple of points: (1) a slightly increased feedback magnitude can significantly decrease the profile change timescale, and (2) smaller, but more numerous star-forming clouds can have the same effect as a smaller population of more massive clouds.

In sum, these models show that fountain feedback scattering can generate exponential or Sérsic type density profiles, with the Sérsic index close to 1.0 in the latter case. We have carried out many more runs with different model parameter values, and found that this is a general result as long as the explosive input velocities of the feedback phase are sufficient to propel some gas elements over significant radial excursions, though generally over a modest fraction of their initial radii (see the upper-right panel in Figure 3 for examples). Specifically, we have carried out models with: (1) rotation curves ranging from nearly Keplerian to nearly solid body, (2) explosive impulse velocities ranging over an order of magnitude, (3) ballistic-phase timescales ranging over a factor of a few, and (4) particle numbers and cell sizes ranging over a factor of a few. All of these models tend toward exponential profiles, albeit on timescales that depend on the parameter values. It appears that this is essentially a diffusion process, which is not sensitive to the details of individual scattering events. For reasonable values of the feedback velocity input these gas disks can also be quite cold.

4. Conclusions

As discussed in the Introduction, exponential disks have been a persistent mystery. Their universality suggests a common, robust generation mechanism associated with galaxy formation, but disruptions from global disturbances like interactions and accretions also suggest a second mechanism involving disk restoration that works relatively rapidly. In a series of papers, we have demonstrated that stellar scattering off massive clumps and holes in the interstellar medium can generate stellar exponential profiles on timescales typically less than a Gyr. However, these stellar processes generally yield thick disks, not cold, thin exponentials. Radial migration from spirals (Sellwood & Binney 2002) could, in principle, form an

exponential-like profile while maintaining near-circular orbits, but recent work by Daniel & Wyse (2018) suggests that too few stars would migrate over large enough radial distances to rearrange the density profile on the required timescale.

In the previous sections we have shown how the scattering of clouds in supershells and local fountains can drive the gas toward an exponential profile in about a Gyr. Profile change is a diffusive process averaged over many such events. While star-clump scattering tends to produce thick stellar disks, gas scattering alone is dissipative and can produce thin disks. Depending on parameter values, it can do so on short timescales, facilitating the reformation of disturbed exponential thin disks.

In addition, there is an evolutionary sequence in both the models above and the previous stellar scattering models (Papers I, II). Initially scattering processes, in flat-to-moderately rising rotation curve potentials, throw particles to larger radii, even to twice the initial radius with strong scattering. This extended disk usually has a steep exponential (Type II) profile. The evolution of the rest of the initial disk to an exponential profile is much slower, so a shallow exponential is present there for a long time (see Figure 2). In the models here the break in the slope between the two exponentials marks the initial outer radius. Eventually, the scattering works to produce a single exponential (Figure 3).

These models suggest a two-part solution to disk maintenance. Star-forming disks generate exponential gas profiles through cloud scattering by feedback, while stars formed in these clouds inherit the profiles. Plus, stellar scattering by clumps and holes operates at the same time, also forming an exponential, but without needing to do all of the rearrangement by itself. In this way, the velocity dispersion of the stars stays reasonably low and the disk maintains an exponential on sub-Gyr timescales.

We are grateful to an anonymous referee for helpful comments that significantly clarified the presentation.

ORCID iDs

Curtis Struck https://orcid.org/0000-0002-6490-2156 Bruce G. Elmegreen https://orcid.org/0000-0002-1723-6330

References

```
Athanassoula, E., Rodionov, S. A., Peschken, N., & Lambert, J. C. 2016, ApJ,
Aumer, M., & White, S. D. M. 2013, MNRAS, 428, 1055
Bocchio, M., Bianchi, S., Hunk, L. K., & Schneider, R. 2016, A&A, 586, A8
Borlaff, A., Carmen Eliche-Moral, M., Rodríguez-Pérez, C., et al. 2014, A&A,
Bournaud, F., Elmegreen, B. G., & Elmegreen, D. M. 2007, ApJ, 670, 237
Ceverino, D., Arribas, S., Colina, L., et al. 2016a, MNRAS, 460, 2731
Ceverino, D., Jorge Sánchez Almeida, J., Muñoz-Tuñón, C., et al. 2016b,
      IRAS, 457, 2605
Christensen, C. R., Davé, R., Governato, F., et al. 2016, ApJ, 824, 57
Conselice, C. J. 2006, MNRAS, 373, 1389
Daniel, K. J., & Wyse, R. F. G. 2018, MNRAS, 476, 1561
Elmegreen, B. G., & Elmegreen, D. M. 2005, ApJ, 627, 632
Elmegreen, B. G., & Struck, C. 2013, ApJL, 775, L35, (Paper I) Elmegreen, B. G., & Struck, C. 2016, ApJ, 830, 115
Elmegreen, B. G., Struck, C., & Hunter, D. A. 2016, ApJ, 796, 110
Freeman, K. C. 1970, ApJ, 160, 811
Fujimoto, S., Ouchi, M., Kohno, K., et al. 2018, ApJ, 861, 7
Gallagher, M. J., Leroy, A. K., Bigiel, F., et al. 2018, ApJ, 858, 90
Herpich, J., Stinson, G. S., Dutton, A. A., et al. 2015, MNRAS, 448, L99
Herrmann, K. A., Hunter, D. A., & Elmegreen, B. G. 2013, AJ, 146, 104
```

Hopkins, P. F., Wetzel, A., Keres, D., et al. 2018, MNRAS, 480, 800 Lacey, C. G. 1984, MNRAS, 208, 687 Lin, D. N. C., & Pringle, J. E. 1987, ApJL, 320, L87 Leroy, A. K., Walter, F., Bigiel, F., et al. 2009, AJ, 137, 4670 Marasco, A., Fraternali, F., & Binney, J. J. 2012, MNRAS, 419, 1107 Martig, M., Minchev, I., & Flynn, C. 2014, MNRAS, 442, 2474 Martizzi, D., Fielding, D., Faucher-Giguère, & Quataert, E. 2016, MNRAS, 459, 2311

Mestel, L. 1963, MNRAS, 126, 553
Persic, M., Salucci, P., & Stel, F. 1996, MNRAS, 281, 27
Rathaus, B., & Sternberg, A. 2016, MNRAS, 458, 3168
Relaño, M., Beckman, J. E., Daigle, O., & Carignan, C. 2007, A&A, 467, 1117
Sellwood, J. A., & Binney, J. J. 2002, MNRAS, 336, 785
Struck, C., & Elmegreen, B. G. 2017, MNRAS, 469, 1157, (Paper II)
Vargas, C. J., Heald, G., Walterbos, R. A. M., et al. 2017, ApJ, 839, 118
Wong, T., & Blitz, L. 2002, ApJ, 569, 157