

British Journal of Education, Society & Behavioural Science 16(3): 1-7, 2016, Article no.BJESBS.26547 ISSN: 2278-0998



SCIENCEDOMAIN international www.sciencedomain.org

Pattern of Recruitment of Technical Staff in Gross Anatomy Laboratories: A Case Study of the South Western Nigerian Universities

Tijani Ahmad Adekilekun¹, Owolabi Joshua Oladele^{2*} and Adekomi Adedayo Damilare³

¹Department of Anatomy, College of Medicine, Ekiti State University, Ado-Ekiti, Nigeria. ²Department of Anatomy, Ben Carson [Snr.] School of Medicine, Babcock University, Ilishan-Remo, Nigeria.

³Department of Anatomy, College of Health Sciences, Osun State University, Osogbo, Nigeria.

Authors' contributions

This work was carried out in collaboration between all authors. Author TAA designed the study, wrote the protocol and supervised the work. Authors OJO and AAD carried out all field work and performed the statistical analysis. Authors TAA and OJO managed the analyses of the study. Author TAA wrote the first draft of the manuscript. Author OJO managed the literature searches and edited the manuscript. All authors read and approved the final manuscript.

Article Information

DOI: 10.9734/BJESBS/2016/26547 <u>Editor(s):</u> (1) Redhwan Ahmed Mohammed Al-Naggar, Population Health and Preventive Medicine, UniversitiTeknologi MARA, Sungai Buloh, Selangor, Malaysia. <u>Reviewers:</u> (1) Nazan Karaoglu, Necmettin Erbakan University, Turkey. (2) Rogério Leone Buchaim, Bauru School of Dentistry, University of São Paulo, Brazil. (3) Daniel Kinyuru Ojuka, University of Nairobi, Kenya. Complete Peer review History: <u>http://sciencedomain.org/review-history/15072</u>

> Received 22nd April 2016 Accepted 16th May 2016 Published 20th June 2016

Original Research Article

ABSTRACT

Gross anatomy laboratories technologists are directly responsible for the management of laboratory facilities and the human cadavers used during Gross Anatomy instruction classes. It is important to state that this investigation is the first effort to examine this aspect of anatomical education and career in Nigeria. This study considered the recruitment pattern of technical staff in gross anatomy laboratories of universities in South West Nigeria. The technical staff in the gross anatomy laboratories of the twelve (12) universities in Southwestern Nigeria that were accredited for the award of either Bachelor of Science degree in Anatomy or Bachelor of Medicine and

*Corresponding author: E-mail: olaowolabi001@yahoo.com;

Surgery or both at the time of the study completed structured questionnaires. From the results: 86% of the technical staff were males while 14% were females; 59.6% were junior technical staff while others were senior technical staff members. In terms of educational qualifications, 42.1% of total sample had the Senior School Certificate (SSC), 10.5% had Ordinary National Diploma (OND), 7.0% had National Certificate of Education (NCE), 24.6% had Higher National Diploma and 15.8% had Bachelors degree. Observations show that the staffing patterns in the laboratories require attention towards improving on strategies and purposefulness in terms of the qualifications of employees and number of employees per laboratory. It is however important to state that all the studied institutions strongly believed in setting up functional and well equipped Gross Anatomy laboratories and they considered it a fundamental requirement for anatomical and medical education.

Keywords: Gross anatomy laboratories; recruitment pattern; technical staff; Nigerian Universities.

1. INTRODUCTION

According to the Canadian Centre for Occupational Health and Safety [1], a laboratory technologist is a person who performs the practical hands-on work in laboratories. Conventionally in Nigeria, technologists in the gross anatomv laboratories are directly responsible for the laboratory facility and the human cadavers used during Gross Anatomy instruction. Their specific duties include daily supervision and maintenance of the Gross Anatomy Laboratory facility (floors, sinks, walls, storage tank, cadaver tables, embalming equipments, body chamber and other teaching aids), maintenance and preservation of human cadavers utilized for gross anatomy instruction, disposal of cadaveric dissection debris, inventory control and ordering of all consumable reagents and supplies utilized in the anatomy laboratory, preparation of reagents, supplies, and preservative solutions, preparation of teaching aids (e.g. anatomical models) and specimens for teaching and examination purposes, distribution and return of all teaching specimens and anatomical models to students and staff, movement of cadavers from one location to another within the gross anatomy laboratory, interaction with and assistance of students during gross anatomy instruction (both scheduled and student sessions), self-directed learning interaction with and support of academic staff for a gross anatomy courses, interaction and support of other programs conducted in the gross anatomy laboratory, assistance with practical examination preparation, technical support of research activities of the academic staff in the department to mention but few.

The effective teaching of Gross Anatomyincluding dissection sessions- is indispensable to the training of Medical and basic Medical scientists [2-6]. Interestingly, innovations such as the use of technology and computer are being introduced into the teaching of Anatomy to aid gross dissections and only skilled laboratory workers can cope with the skill requirements of such systems. Notwithstanding, technology may not always effectively replace humans; hence, dissections should only be complemented by technology [7].

This study aimed at establishing the recruitment pattern of technical staff in gross anatomy laboratories of universities in South West Nigeria, taking cognizance of sex, cadre and educational background. The current study is in line with the various and numerous attempt globally to review past methods and develop innovative new methods of leaning Anatomy [8].

2. MATERIALS AND METHODS

2.1 Sample

Sample was constituted by all the technical staff in the gross anatomy laboratories of the twelve (12) universities in Southwestern Nigeria, accredited for the award of either Bachelor of Science degree in anatomy or Bachelor of Medicine and Surgery or both [9] at the time of the study.

2.2 Instrumentation

Structured questionnaire was designed to collect and collate data on the number of staff and their sex, status or cadre at work and educational background in each university included in the study.

2.3 Ethical Approval and Informed Consent

We sought and obtained ethical approval to carry out this investigation from the Health Research Ethics Committee of Ekiti State University Teaching Hospital, Ado-Ekiti, Nigeria. Informed consents of the heads of the departments of anatomy in the various universities were also obtained.

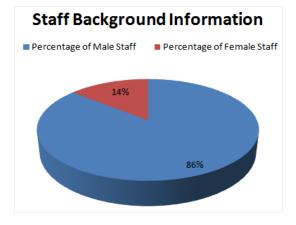
2.4 Questionnaire Administration; Data Collection, Analysis and Presentation

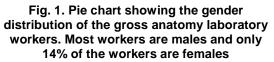
Each questionnaire was completed for the gross anatomy laboratory of each university by either a designated academic staff or the senior most technical staff who were able to provide necessary information. Copies of the questionnaire were retrieved and responses were collated and analyzed using descriptive statistics with the aid of the SPSS statistical software version 17.0. Results were presented as percentages, ratios and charts.

3. RESULTS AND DISCUSSION

3.1 General Staffing Pattern

Results show that a total number of 57 technical staff worked in different gross anatomy laboratories of universities in Southwestern Nigeria: 86% of them were male while 14% were females; 34 of them which represent 59.6% were junior technical staff while the remaining 23 (40.4%) were senior technical staff members. In terms of educational qualifications, 42.1% of total sample had Senior School Certificate (SSC), 10.5% had Ordinary National Diploma (OND), 7.0% had National Certificate of Education (NCE), 24.6% had Higher National Diploma and 15.8% had Bachelors degree.





Most of the senior technical members of staff had either the Bachelors degree or the Higher National Diploma. Out of the total of 23 who were senior technical staff members, 18 (78.3%) were holders of either Higher National Diploma (HND) or Bachelor of Science (B. Sc) in Science Laboratory Technology options, 2 (8.7%) were holders of Bachelor of Medical laboratory Science (BMLS) and 3 (13.0%) were holders of Bachelor of Science in Anatomy (B. Sc Anatomy). Eleven (11) of the eighteen (18) holders of either HND or B. Sc in Science Technology Laboratory have additional professional gualifications of the Nigerian Institute of Science Laboratory Technologists.

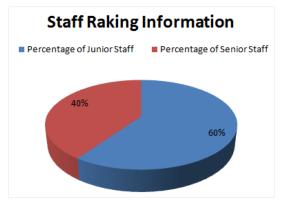


Fig. 2. Pie chart showing the staff raking information on the basis of junior and senior staff members. Two-fifth staff members are ranked senior by virtue of position, qualification and promotion

The average number of technical staff in the studied institutions is 5 [4.75]. Though this might be better appreciated when viewed with respect to the number of students in the institutions, which cannot be determined within the scope of the current investigation. It is however important to consider the distribution of duties among of these technical staff members relative to the job requirements of the typical gross anatomical laboratory. The technical job descriptions of the technical staff in a typical gross anatomy include the treatments laboratory and preparations of the cadavers for dissection and prosections, preservation, keeping and maintenance of organs and remains, processing of certain specimen [such as bone maceration] and the disposal of the wastes generated from dissected bodies. The job description typically does not also exclude the keeping and maintenance of the laboratories. In view of these job descriptions; it is worthy of note that an

average of 5 employees in total might reflect shortages in staff strengths in the Gross Laboratories being studied. Interestingly, only \approx 16% of the staff strength had Bachelors degree or the Higher National Diploma- to be considered skilled for advanced laboratory job demands. This places the distribution of such category of staff at \approx 1 per laboratory. This again indicates the challenge in carrying out specialized laboratory procedures such as prosections and special demonstrations of whole bodies or specific organs and tissues.



Fig. 3. Pie chart showing the additional professional qualifications of the gross anatomy laboratory staff. About two-fifth of the staff have extra or additional professional qualification

The above observations are indicators of potential limitations in carrying out advanced procedures in Anatomical Tissue demonstration procedures due to shortage in highly qualified manpower. On the average for instance, only about 1 out of the average of 5 staff member in the studied laboratories have any form of postgraduate or advance gualification including advanced diplomas. This also questions the feasibility of carrying out adequate case reports since most staff members lack advanced anatomical knowledge. Again, only 5.26% of the workers have a degree in Anatomy. It simply implies that on the average, only few laboratories employ a single graduate of Anatomy to work in their Gross Anatomy Laboratory. It is worth of note that this is has negative implications; it is very important to have graduates of the subject Anatomy work in the Gross Anatomy Laboratory, so as to optimize the efficiency of service and quality of service delivery. The Gross Anatomy laboratory is peculiar, in that, fundamental and quality knowledge of Anatomy is required to ensure quality service delivery. This anomaly is worth being considered critically by institutional

employee recruiters. The rigorous and seemingly unrewarding nature of the Gross Anatomy Laboratory work, considering the working conditions may contribute to lack of many skilled workers in the laboratory [10-12]. Most employees fall into the category of junior staff; this is similar to the trends in typical working environments as the more skilled and senior workers are fewer.

	Staff qualifications information	Number [%]
1	O' level/Senior School Certificate	24[42.11%]
2	Ordinary National Diploma	06[10.53%]
3	National Certificate of Education	04[7.02%]
4	Higher National Diploma	14[24.56%]
5	B. Science Laboratory Technology	02[3.51%]
6	Bachelor of Medical Laboratory Science	04[7.02%]
7	B. Sc Anatomy	03[5.26%]
	Total	57[100%]

3.2 Gender Distribution

Obviously, an overwhelming proportion of Gross Anatomy laboratory workers being studied are males. This may not be unconnected with the fact that Gross Anatomy laboratory job descriptions might be tasking, and require rigorous activities that the male employees might be better suited for. In addition to the possible link of this observation to the nature of the job; it is also important to observe possible links with the proportions of suitable candidates that are males and females.

3.3 Staff Qualifications and Skill Sophistication

Observations show that less than 20% of the workers that are employed in the Gross Anatomy laboratories could have attended a University or earn a bachelors degree. Yet, they are employed to work in the Universities' Anatomy laboratories. Among these, only about 5% could have obtained basic anatomical education. This reflects a systemic problem in staffing. It is unrealistic to expect effective service from staff

that largely had not attended college or worst still, did not receive Anatomical education. Those who had the Bachelors degree from fields other than Anatomy- Medical Laboratory Science and Technology are obviously not typically trained for the peculiar service of the typical gross Anatomy laboratory except they receive advance education and skill acquisition process to work in the gross Anatomy laboratories. It is obvious that these mentioned courses are typically structured to train service providers in conventional health service laboratories and conventional educational laboratories not specifically similar to the demands of the gross anatomy laboratory; these abnormities in training-versus-job demand would obviously compromise the help that teachers and students of Anatomy could receive from such employees. This, again, could have been a major reason why teachers and students have peculiar challenges with working with laboratory technologists in the areas of teaching and research in particular. This area should be checked and corrected appropriately. Shortage or lack of skilled staff may hinder effective teaching of Anatomy considering the advancement of modern Anatomy [13,14].

3.4 Staff Backgrounds and Skill Relevance

It is an anomaly that quite a low percentage of Gross anatomy laboratory workers has background knowledge and training in Anatomy as a subject. More so, the other employees that work in the laboratory, evidently do not have advanced qualifications or skill specialisations that could have equipped them to adapt their original trainings to the demands of the Anatomy laboratory. This practice endangers the potential quality of service delivery in the gross laboratory. It also shows misappropriation of human resources. Another implication is that anatomists who are obviously most suitable for the job might be prevented from such job opportunities, hence creating unemployment problem. While it might also be that some Anatomists might not want to work in the Gross laboratories; it may be important to encourage them through incentives and intentional design of job placements to help than have proper sense of belonging. In addition, students and graduates of the programme may also be educated about the availability of such job offers. It is important to pay attention to the skills and knowledge potentials of the potential employees of Gross Anatomy laboratories;

noting the evolutions and innovations currently taking place in modern Anatomy and its teaching [15,16].

Another major challenge that is worth attention is the non-availability of highly skilled staff members working in the Gross laboratory. No doctorate degree (PhD) holder was observed to be working in the laboratory. This is not unexpected, since most people with such qualification would prefer to be university or college teachers. However, it also points to limitations in teaching, learning and research activities that could take place in the laboratories. It is therefore recommended that employers should consider employing skilled Anatomists, especially in the position of headship. They may have research and teaching incorporated into their routine laboratory duties and may collaborate with the teaching staff in such areas. It is also important to add that Gross Anatomy laboratory should be well managed and made attractive to potential employees, for instance with respect to the use of formaldehvde [17] for preservation. Proper attention should also be paid to relevant safety concerns and ethical issues [12].

It is also worth paying attention to emphasis on the Gross Anatomy Laboratory because a large proportion of the Basic Medical Science Anatomy curriculum content is Gross Anatomy and it is the aspect of Anatomy given the highest credit unit and lecture hours [18]. It has been suggested that methods of teaching should be dynamic and result-oriented [19,20]. This does not exclude the teaching of Anatomy through gross dissections [21].

4. SUMMARY

current investigation points The to а number of staffing anomalies in the typical gross anatomy laboratory. It is important to state that it is the first effort to examine this aspect of anatomical education in this part of the world. Observations show that the staffing patterns in the laboratories require improvement in terms of the qualifications of employees, number of employees per laboratory. It is however important to state that all the studied institutions strongly believed in setting up functional and well equipped gross lab and they see it as a fundamental requirement for anatomical and medical education.

COMPETING INTERESTS

Authors have declared that no competing interests exist.

REFERENCES

- 1. CCOHS. Canadian Centre for Occupational and Health Safety: Laboratory technology; 2016. Available:<u>www.ccohs.ca</u>
- Cuban L. Change without reform: The case of Stanford University School of Medicine, 1908–1990. Am Educ Res J. 1997;34(1):83–122.
- Barrows HS. The essentials of problembased learning. J Dent Educ. 1998;62(9):630–63.
- 4. Rizzolo LJ, Stewart WB, O'Brien M. Design principles for developing an efficient clinical anatomy course. Med Teach. 2006;28(2):142–151.
- Böckers A, Jerg-Bretzke L, Lamp C, Brinkman A, Traue HC, Böckers T. The gross anatomy course: An analysis of its importance. Anat Sci Educ. 2010;3:3–11.
- Irby DM, Cooke M, O'Brien BC. Calls for reform in medical education by the Carnegie Foundation for the advancement of teaching: 1910–2010. Acad Med. 2010;85(2):220–227.
- Ernst RD, Sarai P, Nishino T, Collins T, Oto A, Hernandez A, Walser EM, Chaljub G. Transition from film to electronic media in the first-year medical school gross anatomy lab. J Digit Imaging. 2003;16(4): 337–340.
- 8. Hilbelink Amy JoAnne. The effectiveness and user perception of 3-dimensional digital human anatomy in an online undergraduate anatomy laboratory. Graduate Theses and Dissertations, Graduate School, University of South Florida. 2007;1-9.
- NUC. National University Commission: List of accredited universities for anatomy. Medicine and Surgery Programmes; 2012.
- Takayanagi M, Sakai M, Ishikawa Y, Murakami K, Kimura A, Kakuta S, Sato F. Formaldehyde concentrations in the breathing zone of medical students during gross anatomy laboratory in Toho University. Kaibogaku Zasshi. 2007;82(2): 45-51.

- 11. Uchiyama I. Toxicity of formaldehyde exposure and the details of its control measures. Kaibogaku Zasshi. 2010;85(1): 29-34.
- 12. Vani NI. Safety and ethical issues of bare hand cadaver dissection by medical students. Indian J Med Ethics. 2010;7(2): 124-5.
- Owolabi JO. Introducing anatomy: Chapter
 Ace-World Publishers, Ilorin, Nigeria; 2011.
- Abercrombie CL, Yogesh N, Olive LQ, Miller JA, Denham JW, Browe BM, Kwasigroch TE. Innovative technology expands student laboratory experience during medical gross anatomy course: Addition of iPads in lab revolutionizes how anatomy is taught. The FASEB Journal. 2013;27:960.9.
- Reidenberg J, Laitman J. The new face of gross anatomy. Anat Rec (New Anat). 2002;269:81–88.
- Miller SA, Perrotti W, Silverthorn DU, Dalley AF, Rarey KE. From college to clinic: Reasoning over memorization is key for understanding anatomy. Anat Rec (New Anat). 2002;269:69–80.
- Saowakon N, Ngernsoungnern P, Watcharavitoon P, Ngernsoungnern P, Kosanlavit R. Formaldehyde exposure in gross anatomy laboratory of Suranaree University of Technology: A comparison of area and personal sampling. Environmental Science and Pollution Research. 2015;22 (23):19002-19012.
- 18. Drake RL, Lowrie DJ, Prewitt CM. Survey of gross anatomy, microscopic anatomy, neuroscience, and embryology courses in medical school curricula in the United States. Anat Rec. 2002;269:118– 122.
- Drake RL. Anatomy education in a changing medical curriculum. Anat Rec (New Anat). 1998;253:28–31.
- Giffin BF, Drake RL. Gross anatomy of the head and neck and neuroscience in an integrated first-year medical school curriculum. Anat Rec (New Anat). 2000; 261:89–93.
- 21. Aziz MA, McKenzie JC, Wilson JS, Cowie R, Ayeni SA, Dunn BK. The human cadaver in the age of biomedical informatics. Anat Rec (New Anat). 2002;269:20–32.

APPENDIX

RESULTS

Staff Background Information

i. Total number of staffii. Number of male staffiii. Number of female staff	57 [100.00%] 49 [85.96%] 08 [14.04%]		
Staff Raking Information			
Number of junior staffNumber of senior staff	34 [59.65%] 23 [40.35%]		
Staff Qualifications Information			
 a. O' level/Senior School Certificate b. Ordinary National Diploma c. National Certificate of Education a. Higher National Diploma b. B. Science Laboratory Technology c. Bachelor of Medical Laboratory Science d. B. Sc Anatomy 	24 [42.11%] 06 [10.53%] 04 [7.02%] 14[24.56%] 02[3.51%] 04[7.02%] 03[5.26%]		
Additional Professional Qualifications			
Number of staff with additional professional qualifications Number of staff without additional professional qualifications	11[19.30%] 46[80.70%]		

© 2016 Adekilekun et al.; This is an Open Access article distributed under the terms of the Creative Commons Attribution License (http://creativecommons.org/licenses/by/4.0), which permits unrestricted use, distribution, and reproduction in any medium, provided the original work is properly cited.

> Peer-review history: The peer review history for this paper can be accessed here: http://sciencedomain.org/review-history/15072